matheola.cal 1093

Model Code F2523

revision 00 of 24-03-17 (the present replaces any previous versions)

Designer: centro studi interno.

Structure: pinewood, beechwood, multilayer and plywood covered with polyurethane foam covered with 100% polyester layer, additionally wrapped with thermo-bonded textile fabric coupled with cloth.

Spring system: elastic webbing.

Seat Padding: seat cushions in diversified density ecological polyurethane foam, covered with a feather mix thin mattress, additionally wrapped with thermo-bonded textile fabric coupled with cloth.

Back Padding: back cushions in diversified density ecological polyurethane foam, covered with a feather mix thin mattress, additionally wrapped with thermo-bonded textile fabric coupled with cloth.

Arm Interior: ecologic polyurethane foam covered with 100% dacron polyester padding, additionally wrapped with thermo-bonded textile fabric coupled with cloth.

Removability: removable covers on back cushions, seat cushions and lumbar supports.

Sewing: leather covers feasible with contrast stitching in the colors available; cuts and sewing vary on microfiber (or fabric) covers.

Mechanisms: manually liftable panel positioned on the top rear side of the sofa; the panel can be manually lifted thanks to two metal joints. A 90° rotation of the panel allows the back cushions to be repositioned, thus increasing the seat depth by 18 cm and the height of the model by 15 cm. This mechanism is not available on version: "Fixed back long side square corner".

Components: the model comes equipped with n. 1 feather mix lumbar support per back side, with the exception of versions ""Long side square corner" and "Fixed back long side square corner".

Standard feet: PVC h. 4 cm.

Please note: leather covers come in combination with Lady, a soft, suede-effect microfiber fabric, which ensures a correct breathability. Lady is a water-repellent fabric; it is placed on the back cushions' and lumbar supports' rear parts and covers the structure supporting the back (lumbar support and inner side of the panel). The pre-arranged color of fabric Lady is not always identical to the color of the leather; it does however match with it ("tone-on-tone"). Alternatively customers may choose the desired color match and indicate their color choice on the order. The colors available for this article are shown in the Lady's folder. Version O83 features a beech-wood multilayer frame, supported by metal hook brackets with nailed covering.

With the reservation of carrying for production purposes and without advanced notices modifications on the materials, coverings and dimensions of the product as indicated in the relevant specification. The given dimensions and volume are of indicative value being subject to the production process tolerances.





Density of seat and back				
Markets	Seat	Back		
1	35/piuma Medium	piuma con inserto 23		
D - NL - CH				
USA - California				
GB	35/piuma fire retardant	piuma con inserto 25 fire retardant		
Others	35/piuma Medium	piuma con inserto 23		

Note: when no values/contents are specified in the chart, please refer to 'Others' field/area.

^	οv	^-	in	~~
U	UV	GI		y٥

_			
	suggested	not suggested	not possible
thick leathers	✓		
thin elastic leathers	✓		
natural leathers	✓		
fabric*	✓		
microfibre*	✓		
leather + split			✓
DeLuxe			✓
multi colour			✓
multi-category			
multi covering			✓

Please note: for not removable models, only one colour fabric covers are available.

Multicovering / Components / Optional vers.



1093TAV_C

Feet



Ottoman





Rif PR08 ST01/00



^{*} fabrics and microfibers are not available for the U.K. market

matheola. cal 1093

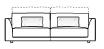


L Length - H Height - D Depth - SH Seat Height - SD Seat Depth Dimensions refer to maximum sizes of the version with closed mechanism (where available).













dimensions

Description 2 seater

L 180 H75 D109 SH41 SD55

L 210 H75 D109 SH41 SD55

L 230 H75 D109 SH41 SD55

540

L 86 H41 D86 SH- SD-L 109 H41 D109 SH- SD-

big ottoman













L 86 H41 **D**60 **SH**- **SD**-

rectangular ectang.ottoman



L 96 L 55 H30 D15 SH- SDlumbar support



1 right arm facing chair L 105 H75 D109 SH41 SD55

left arm facing



rhf maxi chair





chair without







L 115 H75 D109 SH41 SD55

Ihf maxi chair

L 86 H75 D109 SH41 SD55

L 96 H75 D109 SH41 SD55 maxi chair no

H75 D109 SH41 SD55

1/2 str

L 191 H75 D109 SH41 SD55

1/2 str



L 211 H75 D109 SH41 SD55



L 211 H75 D109 SH41 SD55 1left arm facing 3



L 105 H75 D169 SH41 SD115 chaise Ion.raf

arm fac



L 105 H75 D169 SH41 SD115 chaise Ion.Ift arm



L 115 H75 D169 SH41 SD115

maxi chaise lon.rgt arm fac



L 115 H75 D169 SH41 SD115

maxi chaise lon.lft arm fac



L 130 H75 D109 SH41 SD55

square corner longside right

fold following the dotted line



matheola. cal 1093

CALIA

L Length - H Height - D Depth - SH Seat Height - SD Seat Depth Dimensions refer to maximum sizes of the version with closed mechanism (where available).













dimensions version code

Description



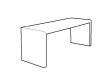
longside left

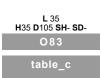


L 130 H75 D106 SH41 SD55 P 5 6 fix.back lhf longside sq.cor

L 60 H41 D109 SH- SD-A 2 4 terminal ottoman

L 60 H41 D109 SH- SD-A 3 5 terminal ottoman











L-H- D- SH- SD-V 0 5 602 + o83 + 560 + 144 + p55 + 310



