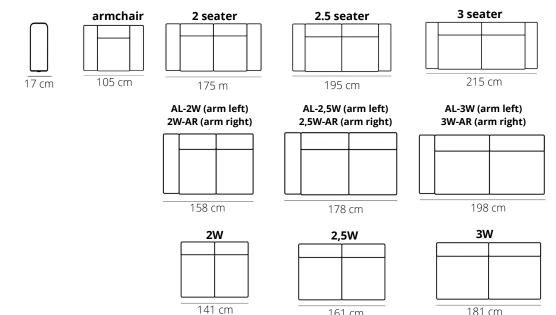
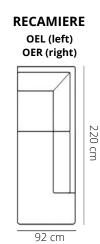
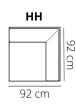
ALTESE



ELEMENTS







STITCHING



flat seam

LEGS



HEIGHT: 81 cm DEPTH: 92 cm **SEAT DEPTH: 56 cm SEAT HEIGHT: 46 cm ARM HEIGHT: 61 cm**

161 cm







chipboard

FILLING







PRODUCT INFO



SUSPENSION

foam HR 35



SEAT

BACK

181 cm

FRAME



fibre wool

no-sag springs

